





THE DT

DT supports modern work activities by allowing individuals to easily store and retrieve files, work tools and personal items.

The DT series is a versatile system of premium quality steel storage cabinets and accessories with space saving ABS retractable tambour slats doors that are lockable and environmentally friendly.

Uses for DT include as elements to separate work zones, departments or corridors, or as an extended work top, in addition tambour top planter units are available to introduce greenery and screening.

DT is stocked locally in the quick ship models shown below and they can be custom made in various colours and sizes.













- A. Laser precision fabricated metal construction
- B. Adjustable floor levelers
- C. Interchangeable key lock and barrel system
- D. Adjustable slotted shelves with 30kg Capacity
- E. ABS tambour door system with aluminium slammer rails and magnetic strip
- F. Environmentally friendly with 30% recycled raw material and fully recyclable
- G. Subtle premium powder coat finish
- H. (Optional) Pull out suspension file rack
- I. (Optional) Metal shelve divider

Quick ship models



DT-700-90-B/W Tambour door unit

H: 700mm W: 900mm D: 450mm Shelves: 1 included



DT-1200-90-B/W Tambour door unit

H: 1200mm W: 900mm D: 450mm Shelves: 2 included



DT-1000-90-B/W Tambour door unit

H: 1000mm W: 900mm D: 450mm Shelves: 2 included



DT-H1980-90-B/W Tambour door unit

H: 1980mm W: 900mm D: 450mm Shelves: 5 included



DT-PL-200-900-B/W Planter unit

H : 200mm W : 900mm D : 450mm

Pot holder: 3 x 200mm Dia



White

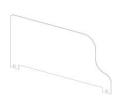
Black

FINISHES

Premium power coat finish available Quick ship.

For special finishes please contact your sales consultant.

Accessories



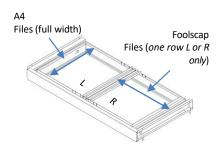
DT-DIVIDER-B/W Steel divider - Black or White

Slots into slotted shelves W:379mm

H:175mm

2mm thick metal plate

Sold in sets of 5



DT-POF-B/W

Pull out suspension file rack

Fits into Shelving clip slots

W: 735mm D:365mm H:75mm

Col: Black or White



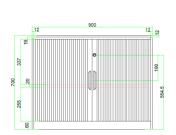
DT-XS-B/W

Additional slotted shelve/base

W: 750mm D:395mm H:15mm

Col: Black or White

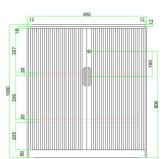
Storage levels



DT-700-90-B/W 2 levels - Adjustable Recommended spacing:

1st FFL: 255mm 2nd FFL: 337mm Shelves: 1 included

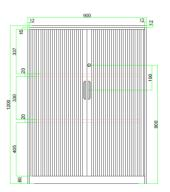
*Standard binder is 320mm High



DT-1000-90-B/W

3 levels - Adjustable Recommended spacing:


1st FFL: 205mm 2nd FFL: 330mm 3rd FFL: 337mm Shelves: 2 included



DT-1200-90-B/W

3 levels - Adjustable Recommended spacing:

1st FFL: 405mm 2nd FFL: 330mm 3rd FFL: 337mm Shelves: 2 included



DT-H1980-90-B/W

5 levels - Adjustable Recommended spacing:

1st FFL: 260mm 1-4th FFL: 305mm 5th FFL: 312mm Shelves: 5 included

Details







